Optimal Investment in Research and Development Under Uncertainty

Roy Cerqueti · Daniele Marazzina ·

Marco Ventura

the date of receipt and acceptance should be inserted later

Abstract This paper explores the optimal expenditure rate that a firm should employ to develop a new technology and pursue the registration of the related patent. Our model takes into account an economic environment with industrial competition among firms operating in the same sector and in presence of uncertainty in knowledge accumulation. We develop a stochastic optimal control problem with random horizon, and solve it theoretically by adopting a dynamic programming approach. An extensive numerical analysis suggests

Roy Cerqueti

Daniele Marazzina

Econometric Studies and Economic Forecasting Division, Italian National Institute of Statis-

tics ISTAT, Roma, Italy.

E-mail: mventura@istat.it

Department of Economics and Law, University of Macerata, Macerata, Italy

Department of Mathematics, Politecnico di Milano, Milano, Italy

Marco Ventura, corresponding author

that the optimal expenditure rate is a decreasing function in time and its sensitivity to uncertainty depends on the stage of the race. The odds for the firm to preempt the rivals non-linearly depend on the degree of competition in the market.

Keywords Expenditure rate $\cdot R \& D \cdot$ patent race \cdot stochastic control problem \cdot Hamilton-Jacobi-Bellman equation

Mathematics Subject Classification (2000) 90B50 · 65N06

1 Introduction

The decision to develop a new technology and -once it has been fully developedthe selection of the appropriate time for taking out a patent are very complex issues. On the one side, the sooner the firm takes the patent out, the sooner it earns exclusive rights in production and commercialization of the patented good. On the other side, patenting requires a very costly commitment of resources in the Research and Development (R & D) phase, and introducing a new product in the market also implies to face a highly uncertain demand for it. For these reasons R & D investments must be thoroughly phased in by R & D intensive firms. In addition, R & D investment decision entails a dynamic decision making process and it represents a very relevant topic, given the huge amount of money at stake. Thus, the issue has attracted much attention in the literature. Related models can be grouped into two streams. The first is mainly concerned with the qualitative characterization of the time pattern of R & D expenditure rate over the completion time of the project. The decision making process is analyzed in a context of a single firm without rivalry [8,10,17,26,30,33]. The second stream considers R & D activities in a competitive setting. Some contributions deal with a static context [9,21], others with a multi-stage approach [18,25,34] and, more recently, taking advantage of optimization theory with a continuous framework [11,15,27,28,31, 37].

In this paper, we take the stance of a R & D intensive firm which has to decide its optimal investment policy with flexible termination time in an uncertain and competitive environment. Investing resources will produce a (possible, not sure) benefit in the future, against a sure commitment of resources now. This tension is at the basis of investment decisions. The investment policy can be considered as optimal whenever it maximizes the expected discounted net return from the project. In particular, we face the issue of the optimal selection of the expenditure rate to be employed by a firm to develop R & D policies as a stochastic optimal control problem. As in [1, 16, 38] and the ensuing literature, the state variable is modeled as a controlled diffusion process, and it is supposed to be evaluated at any point in time during its conduct. The state variable, i.e. the project status, is measured in terms of the monetary value of knowledge accumulated by the firm's R & D program, in comparison with other competing products currently in the market. The presence of competition is formalized through the introduction of an exogenous random time representing the date in which a rival wins the race. In doing this, we are consistent with the common practice followed in the literature to model competition as a random negative sudden occurrence.¹ Net of the presence of this negative jump, we assume the state variable to follow a geometric Brownian motion dynamics and we largely motivate the plausibility of this assumption from an economic point of view. The control variable is the aforementioned expenditure rate. It is assumed to be a stochastic process which describes the monetary outflow dedicated to R & D, hence feeding deterministically into the value of the state variable. More specifically, the drift term of the state variable accounts for diminishing returns due to increased R & D efforts. The horizon of the problem is random, in that the natural conclusion of the R & D process can occur for three different reasons: i) the firm abandons the project; ii) the firm takes out the patent; iii) a rival preempts the firm. The first and the second case occur when the monetary value of knowledge accumulation reaches one of the two opportunely selected thresholds (i.e. at a pre-specified exit time), while the third case occurs -as already said- at a given stopping time. Unlike many models in the literature, including those incorporating uncertain knowledge accumulation [15,32], in which optimal expenditure on R & D is either zero or at the maximum permitted rate, in this model the optimal expenditure rate is assumed to vary over time with the level of accumulated knowledge. This makes the model more interesting and more realistic, as well as more difficult to solve.

To solve the optimal control problem, we adopt a strategy based on the derivation of a maximum principle, namely Dynamic Programming Principle (DPP).

¹ Typically, the rival's success is modeled as a negative Poisson jump [1,28,35,37,38].

Moving from DPP, we prove that the value function is a classical solution of a particular second-order ordinary differential equation -the so called Hamilton Jacobi Bellman (HJB) equation- and then we derive the optimal strategies in feedback form through a Verification Theorem. The solution procedure offers several mathematical difficulties. Firstly, the introduction of a stochastic horizon in the problem invalidates a great part of dynamic programming theory as commonly known in the literature. To deal with this point we rely on a result recently proved in [7], which formalizes a DPP for a wide class of stochastic control problems with exit time. Secondly, the HJB equation is claimed in a formal sense, i.e. the value function is assumed to be twice differentiable. Unfortunately, the value function is not generally regular enough. Hence, a preliminary discussion on the existence and uniqueness of the solution of the HJB equation in a weak -namely *viscosity*- sense is needed. This step is in line with several works dealing with viscosity solutions of HJB equations in the context of optimal control problems [12,24]. Existence and uniqueness theorems for viscosity solutions of HJB equations in presence of stochastic horizon can be found in [4,5], just to cite some prominent contributions. Thirdly, the regularity of the value function is an aspect of central relevance in the entire model. In order to prove the twice differentiability of the value function, we first prove that it belongs to a certain Sobolev space, and then we derive the thesis by opportunely applying an embedding theorem.

In general, stochastic optimal control problems are very complex because of their dynamic and stochastic nature, high dimensionality and the presence of complex constraints. Nevertheless, in our specific context explicit solutions are available. However, in order to provide some economic insights, we propose the validation of the theoretical framework through an extensive numerical analysis. In particular, a numerical algorithm is provided, and a sensitivity analysis of the optimal expenditure rate is presented. This numerical scheme is based on the finite difference discretization of the HJB equation, coupled with a fixed point scheme to deal with its non-linearity.

One of the main predictions of the model consists in a declining expenditure rate over time. This finding is consistent with [11, 19] who find that the equilibria investment rates should decrease in time. Differently, the result contradicts the one presented by Zuckerman and coauthors in [33,37], where, in a set up close to ours, the authors find the expenditure rate to be monotonically increasing over time. As we will see below, the difference between the contributions of Zuckerman and coauthors and our paper is mainly due to a modeling assumption on the knowledge accumulation. The behavior of the expenditure rate is further characterized by the analysis of its sensitivity with respect to uncertainty in knowledge accumulation. In particular, the firm's reaction to changes in uncertainty is contingent upon the stage of the race. That is, an increase in uncertainty will engender a limited increase in the rate when the race is in an early stage. Conversely, the increase in the rate will be higher if the change in uncertainty occurs in a later stage. Yet, uncertainty in knowledge accumulation affects in a non-linear fashion the odds for the firm to preempt the rivals. The higher uncertainty, the higher the odds when

competition is severe, conversely under mild competition. As a consequence of these results, it follows a prescription in terms of policy interventions. If authorities' intervention increases uncertainty about the returns to R & D in the near future, the resulting movement of the aggregate investment rate is unpredictable, depending on some instances such as: the stage of the race, the degree of competitiveness in the market and their combinations.

The paper proceeds as follows. Section 2 sets out the economic issue we want to deal with and presents the model. Section 3 solves the control problem by employing a dynamic programming approach. Section 4 analyzes the sensitivity of the numerical solution with respect to some relevant parameters of the model. Section 5 discussing the results obtained draws some concluding remarks.

2 The Model

We consider a patent protection decision model for a firm operating in a stochastic environment with competition. The decision is modeled as a solution of a stochastic optimal control problem. At this purpose, we firstly introduce a filtered probability space $(\Omega, \mathcal{F}, \{\mathcal{F}_t\}_{t\geq 0}, P)$ on which we define a standard Brownian motion W with respect to $\{\mathcal{F}_t\}_{t\geq 0}$ under P. The filtration $\{\mathcal{F}_t\}_{t\geq 0}$ represents the P-augmentation of the natural filtration generated by W, that is $\mathcal{F}_t = \sigma \left(W(s) \mid s \in [0, t] \right) \lor \mathcal{N}, \ \forall t > 0$, where \mathcal{N} is the collection of all the sets of measure zero under P, i.e. $\mathcal{N} := \left\{ A \in \mathcal{F} : P(A) = 0 \right\}$. Since the Brownian motion is a continuous process, then $\{\mathcal{F}_t\}_{t\geq 0}$ is right continuous.

Hence, the usual conditions apply to the filtration.

Let $X = \{X(t)\}_{t\geq 0}$ be a stochastic process representing the time-dependent monetary value of the technological knowledge accumulated by the firm's R & D program, in comparison with other competing products currently in the market. We will refer to X simply as *technological knowledge*, representing the state variable of the problem. Its evolution is assumed to be driven by a controlled stochastic differential equation with initial data as follows:

$$dX(t) = \alpha(C(t))X(t)dt + \beta X(t)dW(t) \qquad \forall t > 0; \quad X(0) = x, \quad (1)$$

where i) $\beta \in]0, +\infty[$ is the volatility term of the process X. It may capture fluctuations in X due to layoffs and/or to the monetary component, such as: changes in taxation, exchange rate depreciations, new criteria for the evaluation of knowledge accumulated, etc. ii) $C = \{C(t)\}_{t>0}$ represents the expenditure rate. It is modeled as a stochastic process with support [0,1] such that C(t) is \mathcal{F}_t -progressively measurable, for each t > 0. iii) $\alpha : [0,1] \rightarrow [0, +\infty[$ describes the growth rate of the value of knowledge accumulated, it is an increasing and strictly concave function in]0,1[representing diminishing returns due to increased R & D efforts. iv) $x \in [0, K]$ is a real number representing the initial value of the technological knowledge, where 0 and K represent the absorbing barriers of the dynamics. In particular, 0 is associated to the bad situation in which a similar technology is introduced and protected by a firm's rival, while K represents the situation in which the firm takes out the patent first.

Equation (1) constitutes one of the main building block of the model. For

this reason we further motivate the economic plausibility of our modeling assumption. In [38] it is pointed out that a diffusion process can be successfully employed to describe the monetary value of accumulated knowledge. Interestingly, this viewpoint also appears to be natural from more practical considerations as reported in [29] for the remarkable case of Sony. Furthermore, [2,6] show that firms not only learn, but also forget because of turnover and layoffs. It follows that, if there is organizational forgetting, a firm's stock of experience can decrease over time, and the ups and downs of the process in (1) can capture this realistic feature. Differently, assuming a one-sided non-decreasing process, as in [33,37], most of the features just mentioned could not be captured. By assuming $\alpha(C(t))$ increasing and strictly concave we are consistent with the empirical findings that document decreasing returns to scale in R & D[13]. In particular, it represents the deterministic component of knowledge accumulation, deriving from the expenditure in R & D. Put differently, when a firm invests a given amount of money it cannot precisely know how much of the expenditure will turn into knowledge, but this piece of information can be known up to a certain level of (un)certainty. The deterministic drift plays this role in the sense that it represents the deterministic yield of the R & Dinvestment, although at a decreasing rate, while β captures the remaining uncertainty in knowledge accumulation, i.e. in R & D returns.

Given this premise, we analyze the patent race played by the firm up to the registration of the patent. The timing of the end of the race is unknown and depends on the stochastic dynamics of X in (1). Therefore, we need to in-

troduce the random times at which the process X reaches the absorbing barriers 0 or K. We denote by \mathcal{T} the set of the stopping times in $[0, +\infty]$ as $\mathcal{T} := \{\eta : \Omega \to [0, +\infty] : \{\eta \leq t\} \in \mathcal{F}_t, \forall t \in [0, +\infty)\}$, while the exit time τ of the dynamic from]0, K[is $\tau := \inf \{t \in [0, +\infty] : X(t) \notin]0, K[\}$. Since $\{\mathcal{F}_t\}_{t\geq 0}$ satisfies the usual conditions, it follows that $\tau \in \mathcal{T}$. We also denote as $\sigma \in \mathcal{T}$ the random time at which a firm's rival beats the firm, i.e. it introduces and protects a similar (or the same) technology.

To try to win the race, the firm can act optimally by deciding its expenditure rate. That is, it can optimally set a stochastic expenditure at time t as a share of X(t) devoted to R & D. Hence, the admissible region, i.e. the functional space containing the admissible controls, can be defined as follows:

$$\mathcal{A} := \Big\{ C : [0, +\infty) \times \Omega \to [0, 1], \ \mathcal{F}_t - \text{progressively measurable processes} \Big\}.$$

The objective of our analysis is to maximize the firm's expected discounted net returns. At this purpose, it is necessary to distinguish some occurrences. On the one side, if the value of technological knowledge reaches the absorbing barrier K before σ , the technology developed is protected and introduced in the market by the firm. In this case $P(\tau < \sigma) = 1$ and a monetary return, $M_K > 0$, accrues to the firm. This amount can be interpreted as the benefits from the innovation produced by the patent. On the other side, if the value of technological knowledge reaches the absorbing barrier 0, or equivalently if a rival firm introduces and protects the innovation first, we consistently assume that $X(\sigma) = 0$ for $P(\tau = \sigma) = 1$. In this case, the monetary return to the firm is $M_0 \geq 0$. Of course, $M_K > M_0$. The paradigmatic case of $M_0 = 0$ corresponds to the winner-takes-all hypothesis, and will be discussed below. To play the race, at each point in time t, the firm incurs the R & D expenses C(t)X(t), until the exit time $\sigma \land \tau$. The optimal expenditure rate $C^* \in \mathcal{A}$ can be found by maximizing the firm's expected discounted net value J, defined as follows: $J : [0, K] \times \mathcal{A} \to \mathbb{R}$ such that

$$J(x,C) = \mathbb{E}_x \left\{ \Lambda(X(\sigma \wedge \tau))e^{-\delta(\sigma \wedge \tau)} - \int_0^{\tau \wedge \sigma} e^{-\delta t} C(t)X(t)dt \right\},\$$

where $\Lambda(0) = M_0$ and $\Lambda(K) = M_K$, i.e. Λ maps the technological attainment at the end of the game into the monetary value of the prize. We also denote with \mathbb{E}_x the expected value conditioned on X(0) = x and $e^{-\delta}$ is a continuous uniperiodal discount factor, with $\delta > 0$. The value function $V : [0, K] \to \mathbb{R}$ is

$$V(x) := \sup_{C \in \mathcal{A}} J(x, C).$$
⁽²⁾

3 Dynamic Programming and Optimal Strategies

The control problem described in the previous section is solved by adopting a dynamic programming approach. To this aim, we refer to [7], in which a DPP for a rather wide class of optimal control problems with random horizon has been proved. Hence, here we state the DPP by adapting [7] to our case:

Theorem 3.1 (DPP) For each $\eta \in \mathcal{T}$, we have

$$V(x) = \sup_{C \in \mathcal{A}} \mathbb{E}_x \Big[-\int_0^{\eta \wedge \sigma \wedge \tau} e^{-\delta t} C(t) X(t) dt + e^{-\delta(\eta \wedge \sigma \wedge \tau)} V(X(\eta \wedge \sigma \wedge \tau)) \Big].$$

From Theorem 3.1, the HJB equation can be directly derived. Such an equation is stated *formally*, in the sense that the value function V in (2) is a classical solution of the HJB equation only under the necessary regularity conditions. **Theorem 3.2 (HJB Equation)** Suppose that $V \in C^0([0, K]) \cap C^2([0, K[))$. Then

$$\delta V(x) = x \sup_{c \in [0,1]} \{ \alpha(c) V'(x) - c \} + \frac{1}{2} \beta^2 x^2 V''(x), \ \forall \ x \in]0, K[,$$
(3)

with the relaxed boundary conditions for $x \in \{0, K\}$:

$$\min\left\{\delta V(x) - x \sup_{c \in [0,1]} \left\{\alpha(c)V'(x) - c\right\} - \frac{1}{2}\beta^2 x^2 V''(x), V(x) - \Lambda(x)\right\} \le 0, \ (4)$$

and

$$\max\left\{\delta V(x) - x \sup_{c \in [0,1]} \left\{\alpha(c)V'(x) - c\right\} - \frac{1}{2}\beta^2 x^2 V''(x), V(x) - \Lambda(x)\right\} \ge 0.$$
(5)

The proof is rather standard, and is omitted. Existence and uniqueness of the classical solution of the HJB equation (3) with boundary conditions (4)-(5) are needed in order to obtain the optimal strategies of the control problem. The following theorem guarantees such conditions. The proof is quite technical and for this reason it is confined to the electronic supplementary material.

Theorem 3.3 The value function V in (2) is twice differentiable in]0, K[, continuous in [0, K] and it is the unique solution of HJB equation (3) with variational boundary conditions (4) and (5).

Theorem 3.3 states that V is the unique classical solution of the HJB equation. This fact turns out to be useful in formalizing optimal strategies and trajectories, which can be theoretically identified by means of the Verification Theorem stated below:

Theorem 3.4 (Verification Theorem) Assume $u \in C^0([0, K]) \cap C^2(]0, K[)$ to be a classical solution of (3). Then the following statements hold true: (a) $u(x) \ge V(x), \forall x \in [0, K].$

(b) Let us consider (C^*, X^*) an admissible couple at x such that

$$C^* \in \arg\sup_c \left\{ \alpha(c) V'(X^*(t)) - c \right\}.$$

Then $(C^*, X^*(t))$ is optimal at x if and only if $u(x) = V(x), \ \forall x \in [0, K].$

See the electronic supplementary material for the proof. We notice that the Verification Theorem is grounded on the regularity of the value function, which is a classical solution of the HJB equation. This fact highlights the usefulness of Theorem 3.3. The next step consists in providing an explicit form of the optimal strategies and trajectories through the so-called closed loop equation:

Theorem 3.5 Consider

1

$$C^*(x) = \begin{cases} 1, & \text{for } x \text{ such that } V'(x) \in] -\infty, 0^*, \\ \min\left\{I\left(\frac{1}{V'(x)}\right), 1\right\}, \text{ otherwise.} \end{cases}$$

where I is the inverse function of α' . Denote as \bar{X} the solution of the closed loop equation $d\bar{X}(t) = \alpha(C^*(\bar{X}(t)))\bar{X}(t)dt + \beta\bar{X}(t)dW(t), \ \bar{X}(0) = x$. Then, by setting $\bar{C}(t) := C^*(\bar{X}(t))$, we have $J(x,\bar{C}) = V(x)$ and the pair (\bar{C},\bar{X}) is optimal for the control problem.

The proof stems from the Verification Theorem, starting from the existence and uniqueness of the solution of the state equation (1). Theorem 3.5 explicitly determines the optimal strategies for our stochastic control problem.

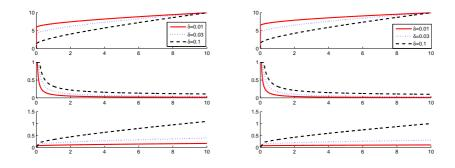


Fig. 1 Value function (up), optimal expenditure rate (middle) and optimal expenditure (down) as a function of x: K = 10, $M_K = 10$, $\beta = 0.4$ (left), $\beta = 0.05$ (right) and $\alpha(c) = \sqrt{c}$

4 Sensitivity Analysis

The experiments² are carried out considering $\alpha(c) = \sqrt{c}$. Similar results are obtained also considering other grow rate functions, e.g., $\alpha(c) = c^{2/3}$. Theoretical results allow us to derive some interesting static sensitivity analysis. Specifically, the expenditure rate $C^*(x)$ in Theorem 3.5 can be studied³.

First of all, we assume K = 10 and $M_K = 10$. Figures 1-2 show the optimal expenditure rate and the optimal expenditure as functions of the initial data x along with the value function, for different values of δ and β , considering $\alpha(c) = \sqrt{c}$. We notice that: i) higher values of δ make the value function shift downward, while both the optimal expenditure curves shift upward (see Figure 1); ii) higher values of β engender a slight shift downward in the value

² The HJB equation (3) is solved through a numerical procedure based on a finite difference scheme. Details of the procedure and the Matlab code are reported in the electronic supplementary material.

³ Some theoretical results on the behavior of C^* have been derived for four special cases of the α function. See the electronic supplementary material for details.

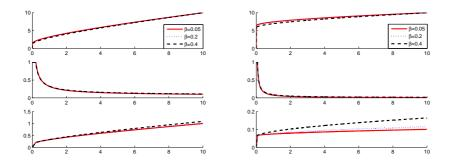


Fig. 2 Value function (up), optimal expenditure rate (middle) and optimal expenditure (down) as a function of x: K = 10, $M_K = 10$, $\delta = 0.1$ (left), $\delta = 0.01$ (right), and $\alpha(c) = \sqrt{c}$

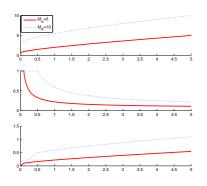


Fig. 3 Value function (up), optimal expenditure rate (middle) and optimal expenditure (down) as a function of $x: \delta = 0.1, \beta = 0.4, K = 5$ and $\alpha(c) = \sqrt{c}$

function, and in the opposite direction for the expenditure curves (see Figure 2, left panel); this effect is stronger for low values of δ (see Figure 2, right panel); iii) for given δ and β , both the value function and the optimal expenditure are increasing in the initial value of the technological knowledge, contrarily to the optimal expenditure rate which slopes downward (see Figures 1-2).

In Figure 3 we analyze the behavior of our solution with respect to x for different values of M_K , setting $\beta = 0.4$ and $\delta = 0.1$. We notice that the higher

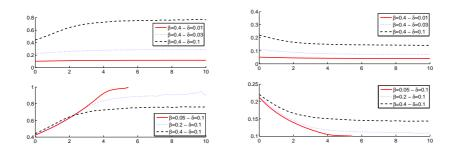


Fig. 4 Mean optimal expenditure (left) and expenditure rate (right) as a function of time $t \in [0, 10]$, assuming $\sigma \ge 10$: K = 10, $M_K = 10$, $X_0 = 2$ and $\alpha(c) = \sqrt{c}$.

the monetary return to the race, namely M_K , the higher the value function and the expenditure curves, as expected.

4.1 A Dynamic Sensitivity Analysis

The time-varying nature of the optimal expenditure rate $\{\bar{C}(t)\}_{t\geq 0}$ of Theorem 3.5 is here considered. To this purpose, we perform a Monte Carlo simulation of the process (1). More precisely, we fix a starting value $X_0 = 2$ and simulate 1,000,000 possible scenarios for the process $\{X(t)\}_{t\geq 0}$. By means of the proposed numerical scheme the optimal expenditure rate $\{\bar{C}(t)\}_{t\geq 0}$ is obtained numerically, as $\bar{C}(t) = C^*(X(t))$, for each simulated scenario $\{X(t)\}_{t\geq 0}$.

Figure 4 shows the mean value of $\{\bar{C}(t)\}_{t\geq 0}$ over the scenarios and the optimal total expenditure. The upper part of Figure 4 sets out that higher values of δ correspond to higher expenditure curves, that is, higher discount rates make the firm more eager to invest. As regard to the sensitivity with respect to β (see the lower panel of Figure 4) in an early stage of the race the total expenditure

		$\beta = 0.4$		$\delta = 0.1$		$\beta = 0.4$		$\delta = 0.1$	
		$\delta=0.01$	$\delta = 0.1$	$\beta = 0.05$	$\beta = 0.2$	$\delta=0.01$	$\delta = 0.1$	$\beta = 0.05$	$\beta = 0.2$
0	σ	Odds				Expected time of success			
	4	8.82	38.92	9.48	34.36	3.03	2.90	3.86	3.39
	6	21.54	69.93	100.00	87.71	4.21	3.79	4.34	4.26
;	8	34.44	86.48	100.00	98.84	5.25	4.38	4.34	4.53
1	0	45.62	94.02	100.00	99.37	6.17	4.75	4.34	4.57

 Table 1 Odds and expected time (in case of success). Parameters as in Figure 4. Extended

 results are reported in the electronic supplementary material.

seems scantly sensitive to β , while as the race proceeds it is higher for lower values of β , conversely for the rate. Notice that both sensitivities of the expenditure, the positive one with respect to the discount rate and the negative one with respect to uncertainty, are in line with the real options prediction, but our stylized framework enables us to add more information to those results, as we can trace the optimal investment over time, rather than considering it as a lump sum cost. We will discuss this point in greater detail in Section 5.

In Table 1 we also report the odds, i.e. the chance that the firm takes out the patent before σ , and the expected time of success -when success occurs, namely when the firm takes out the patent- for different values of σ . The odds increase as δ increases, because the latter brings about an increase in the total optimal expenditure, whereas they decrease as β increases only for $\sigma \geq 5$. Notice also that, for a combination of low uncertainty and high discount rate ($\beta = 0.05$, $\delta = 0.1$) all the simulations obtain a success, i.e. $X_t = K$, within 6 years. We will devote more attention also to this point in Section 5. Considering only the

simulation for which the firm takes out the patent, it is worth noting that the expected time of success is generally decreasing in δ . Whereas, the behavior of the expected time of success with respect to β is rather mixed. In particular, it increases with β when σ is large ($\sigma \geq 9$), decreases when σ is small ($\sigma \leq 6$) and has an inverted U-shape for intermediate values of σ ($7 \leq \sigma \leq 8$).

5 Perspectives and Conclusions

Gathering the evidence and the regularities arising from the simulation we can now characterize qualitatively the firm's behavior in the race from two points of view, namely the expenditure rate dynamics and the odds. These key aspects are analyzed in terms of sensitivities to the model parameters with particular emphasis on the effects of competition. As far as the expenditure rate is concerned its characterizing features can be summarized as follows: i) for given x, it is an increasing function of the discount rate (Figure 1); ii) it is a decreasing function of the initial values of the knowledge, x (Figures 1-2). This result is at odds with [33,37], in which the authors find an increasing function of the knowledge accumulated both in a non competitive and in a competitive environment, respectively. This sharp contrast is due to the fact that the articles just cited consider $\{X(t)\}_{t\geq 0}$ as a one-sided non-decreasing jump process. Differently, in our context, being $\{X(t)\}_{t\geq 0}$ supposed to evolve as a diffusion process and, furthermore, being a relative measure of knowledge accumulated, the path of $\{X(t)\}_{t\geq 0}$ over time is not restricted to be increasing. In addition, the result is consistent with [11], but it is important

to stress that [11] claims that the result can be obtained by abandoning the assumption of memoryless process for knowledge accumulation in favor of a long-memory process. Here, we prove that the same result can be achieved by still adopting a memoryless process, such as in (1), coupled with decreasing returns to scale in R & D. Moreover, iii) the sensitivity of $\bar{C}(t)$ with respect to uncertainty in knowledge accumulation, which is formalized through the parameter β , changes over time, depending on the stage of the race. That is, if an increase in uncertainty occurs, then the optimal expenditure rate will scantly (remarkably) increase in an early (late) stage of the process (Figure 4). Finally, iv) the optimal expenditure rate is decreasing over time, steeper in the initial part of the race and tends to flatten out subsequently (Figure 4). Again, this result is at odds with that in [33,37] in which the authors find that the expenditure rate increases monotonically over time, and is consistent with [11] and [19], in which the authors claim that the equilibria investment rates should decrease in time.

From an economic standpoint, it is realistic to think of R & D as requiring a remarkable effort in terms of resources invested; however, after a certain period of time, the resources will reach a critical bulk, such that investment proceeds, but at a declining or constant rate. This phenomenon is referred to as the *pure knowledge effect* and is due to the fact that a firm's past R & D efforts contribute to increase the odds. This effect has important implications in terms of strategic interactions. In particular, a firm that is behind in the race has the possibility to catch-up. This pattern of strategic interactions is more consistent with action-reaction, rather than with increasing dominance, the latter being characterized by increasing investments as resources are accumulated. Indeed, empirical research [14, 20, 23, 36] lend more support to action-reaction than increasing dominance. In [22] the authors find a negative relationship between R & D intensity and firm's explorative activities, the latter being considered as a proxy of knowledge accumulation. Moreover, the presence of the term β in the process $\{X(t)\}_{t\geq 0}$ captures a non negligible aspects of uncertainty surrounding R & D investment decisions, as firms must consider rivalry dynamically, i.e. at any time t, not only in terms of the termination of the race σ . Indeed, β plays this role, capturing the level of the dynamic competition and contributes to reveal the decreasing path of the expenditure rate over time. For this reason our results seem to be more realistic than those achieved in [33,37], and this is due to the less restrictive assumptions put forth in the present model.

As regard to the simulated odds, their behaviour is consistent with the optimal total expenditure path. For instance, an increase in the discount rate brings about the expenditure rate to increase, in turn, making the odds increase. A very interesting fact concerning the firm's behavior in a competitive environment arises from the role played by the uncertainty parameter β in the knowledge accumulation dynamics. In particular, we have noticed that as β increases the odds increase only when competition is more severe, i.e. small sigma, $\sigma < 5$ in the simulation. This behavior can be explained in the light of the fact that when competition is severe the chance for the firm to preempt the rivals are due mainly to the volatility of knowledge accumulation, i.e. in presence of high riskiness as well as great opportunities. Put another way, the deterministic component of the knowledge evolution, $\alpha(C(t))dt$, does not suffice to reach the level of knowledge enabling the firm to patent, but it is needed a favorable random event, $\beta dW(t)$, with β sufficiently large and positive. Hence, in this situation the smaller β , the less likely the event to occur. When competition is less severe, i.e. for larger values of σ , the effect of the deterministic component becomes more relevant, increasing the chances to take out a patent; hence, uncertainty is regarded as hindering this occurrence, and higher β decreases the odds.

At this point it is straightforward that the firm's behavior is crucially affected by uncertainty and that its response depends on different instances, such as high/low competition, early/late stage of the race and their interactions. It follows that the effects of an increase in uncertainty about the future returns to R & D caused by authorities' intervention, such as uncertain and unclear taxation rules, are unpredictable both in terms of aggregate investment, depending on which stage the different competing firms are, and in terms of firms achievements, depending on the degree of competition in the market. This finding is consistent with the evidence arising from the European Framework Program (FP), which is a policy program aimed at overcoming a set of failures hindering the innovation process. This program is composed of a large number of instruments⁴ and each instrument is designed in order to address

⁴ For a detailed list of the instruments contained in FP5 and FP6 see [3, Table 1].

a certain given type of failure. In [3], on the basis of an empirical study, the authors show that firms do not perceive the differences due to this variety of instruments. Thus, the final effect of the program is unpredictable because firms, from the policy maker's point of view, do not appropriately select the instruments, and the authors even claim that developing too complex instruments is counterproductive. Last, but not least, keeping instruments simple and stable over time should also reduce the costs of public administration.

As far as the value function is concerned, its behavior with respect to the change in the parameters of the model is not surprising, as it monotonically increases as the discount rate and the uncertainty parameter decrease, or the initial value and the final prize, M_K , increases. Being our attention focused on the behavior of the optimal expenditure rate the response of the value function to the possible perturbations can be viewed as a sort of validation of the results obtained for the expenditure rate.

To conclude, we believe that, although the patent race is a very complex phenomenon entangled with multiple sources of uncertainty, the model presented can be considered as capturing a realistic situation and moves a little, but significant step ahead in the comprehension of this aspect of the industrial economic field.

References

1. Aase, K.K.: $R\,\&\,D$ projects analyzed by semimartingale methods. J. Appl. Probab. 22, 288-299 (1985)

- Argote, L., Beckman, S., Epple, D.: The persistence and transfer of learning in an industrial setting. Manage. Sci. 36, 140-154 (1990)
- Bach, L., Matt, M., Wolff, S.: How do firms perceive rationals behind the variety of instruments supporting collaborative R&D? Lessons from the European Framework Programs. Technovation 34, 327-337 (2014).
- Barles, G., Burdeau, J.: The Dirichlet problem for semilinear second-order degenerate elliptic equations and applications to stochastic exit time control problems. Commun. Part. Diff. Eq. 20(1-2), 129-178 (1995)
- Barles, G., Rouy, E.: A strong comparison result for the Bellman equation arising in stochastic exit time control problems and its applications. Commun. Part. Diff. Eq. 23(11-12), 1995-2033 (1998)
- Benkard, C.L.: Learning and forgetting: the dynamics of aircraft production. Am. Econ. Rev. 90, 1034-1054 (2000)
- Cerqueti, R.: Dynamic programming via measurable selection. Pac. J. Optim. 5(1), 169-181 (2009)
- Charnes, A., Stedry, A.C.: A chance-constrained model for real-time control in research and development management. Manage. Sci. 16, B353-B362 (1966)
- Cheng, T.C.E., Sim, L.S.M.: The assessment of reservation prices of an intermediate *R* & *D* result and patent reward under oligopolistic competitive behaviour. J. Oper. Res. Soc. 44, 1225-1233 (1993)
- Deshmukh, S.D., Chikte, S.D.: Dynamic investment strategies for a risky R & D project.
 J. Appl. Probab. 14, 144-152 (1977)
- Doraszelski, U.: An R&D race with knowledge accumulation. RAND J. Econ. 34(1), 20-42 (2003)
- Eisenberg, J., Grandits, P., Thonhauser, S.: Optimal consumption under deterministic income. J. Optimiz. Theory App. 160(1), 255-279 (2014)
- Graves, S.B., Langowitz, N.: Innovative Productivity and Returns to Scale in the Pharmaceutical Industry, Strateg. Manage. J., 14(1), pp593-605 (1993)
- Grabowski, H.G., Baxter, N.D.: Rivalry in industrial research and development. J. Ind. Econ. 21, 209-235 (1973)

- Golany, B., Rothblum, U.: Optimal investment in development projects. Oper. Res. LetT. 36, 657-661 (2008)
- 16. Gottinger, H.W.: Stochastics of innovation processes. J. Econ. 2, 123-138 (1989)
- Granot, D., Zuckerman, D.: Optimal sequences and resources allocation in *R&D* projects. Manage. Sci. 37, 140-156 (1991)
- Harris, C., Vickers, J.: Perfect equilibrium in a model of a race. Rev. Econ. Stud. 52, 193-209 (1985)
- Jansen, J.: Innovating under the radar: investment dynamics under asymmetric information. Working paper, Wissenschaftszentrum Berlin (2003)
- Khanna, T.: Racing behavior: technological evolution in the high-end computer industry. Res. Policy 24, 933-958 (1995)
- Lee, T., Wilde, L.: Market structure and innovation: a reformulation. Q. J. Econ. 98, 429-436 (1980)
- Lee, C.-Y, Wu, H.-L, Pao, H.-W: How does R & D intensity influence firm explorativeness? Evidence of R & D active firms in four advanced countries. Technovation 34, 582-593 (2014)
- Lerner, J.: An empirical exploration of a technology race. RAND J. Econ. 28, 228-247 (1997)
- Li, W., Wang, S.: Penalty approach to the HJB equation arising in European stock option pricing with proportional transaction costs. J. Optimiz. Theory App. 143(2), 279-293 (2009)
- Lilien, G.L., Yoon, E.: The timing of competitive market entry: an exploratory study of new industrial product. Manage. Sci. 36, 568-585 (1990)
- Lucas R.: Optimal management of a research and development project. Manage. Sci. 17, 689-697 (1971)
- Martzoukos, S.H.: Real *R & D* options and optimal activation of two-dimensional random controls. J. Oper. Res. Soc. 60, 843-858 (2009).
- 28. Miltersen, K.R., Schwartz, E.: $R\,\&\,D$ investments with competitive interactions. Rev. Financ. 8, 355-401 (2004)

- Morita, A., Reingold, E.M., Shimomura, M.: Made in Japan: Akio Morita and Sony. Fontana eds. (1988)
- Pennings, E., Lint, O.: The option value of advanced *R & D*. Eur. J. Oper. Res. 103(1),83-94 (1997)
- Pennings, E., Sereno, L.: Evaluating pharmaceutical R&D under technical and economic uncertainty. Eur. J. Oper. Res. 212(2), 374-385 (2011).
- 32. Pindyck, R.S.: Investments of uncertain cost. J. Financ. Econ. 34, 53-76 (1993)
- Posner, M.J.M., Zuckerman, D.: Optimal R & D programs in a random environment. J. Appl. Probab. 27, 343-350 (1990)
- 34. Reinganum, J.: A dynamic game of R & D: patent protection and competitive behaviour. Econometrica 50, 671-688 (1982)
- 35. Schwartz ,E.S.: Patents and R&D as real options. Econ. Notes 33(1), 23-54 (2004)
- Scherer, F.M.: International High-Tech Competition. Harvard University Press, Cambridge, Mass. (1992)
- Spector, Y., Zuckerman, D.: Expenditure patterns and timing of patent protection in a competitive R&D environment. Oper. Res. Lett. 20, 237-242 (1997)
- Zuckerman, D.: A Diffusion process model for the optimal investment strategies on an R&D project. J. Appl. Probab. 17, 646-653 (1980)